

Product Specifications



Elevate Your Space with the Vista Seating Range.

Discover the versatile Vista seating range, available either fully upholstered or with a comfortable but robust single-moulded polypropylene shell.

Choose from four distinct models - Swivel, Glide, Pivot, and Rise - to perfectly equip your meeting rooms, breakout areas, and conference spaces. The stackable Vista Glide is ideal for maximizing space efficiency, accommodating up to 15 chairs high or 10 on a link trolley. The Swivel and Pivot models feature a contoured seat and backrest in your choice of upholstery colour. The Pivot has four fixed legs, while the Swivel boasts a sturdy nylon 5-star base with 60mm castors, ensuring mobility and stability. Both models have a 140kg weight rating for lasting durability.

With a 10-year warranty, the Vista range offers peace of mind and long-term value. Experience the perfect blend of comfort, durability, and modern design with Vista Change.

Key Features







A. Moulded Seat & Back Single moulded polypropylene shell is comfortable, robust, easy to clean and is available in multiple colours.



B. Fast Assembly Includes required tool 'bits' and configured to make assembly time even faster.



C. Seat Upholstery Available as shell only (Rise and Glide), with seat pad (all models) or fully upholstered (all models).



D. Strong & Durable Constructed from strong, rigid, steel frame provides 140kg weight rating that is very light and easy to carry.

In **Detail**



Space Saving

Vista Glide can be stacked up to 15 high, or 10 high on a trolley for easier management in mass seating applications.



Warranty

10 year warranty is the best in it's class giving you peace of mind for years to come.



Versatile Designs

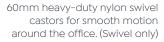
The Vista range is perfect to use throughout the office from meeting rooms to breakout and conference areas.



Heavy-Duty Castors

Vista Swivel has 60mm heavy-duty swivel castors for greater mobility around the office.









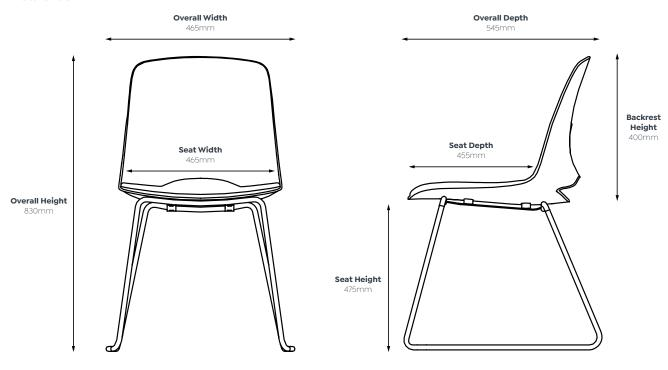




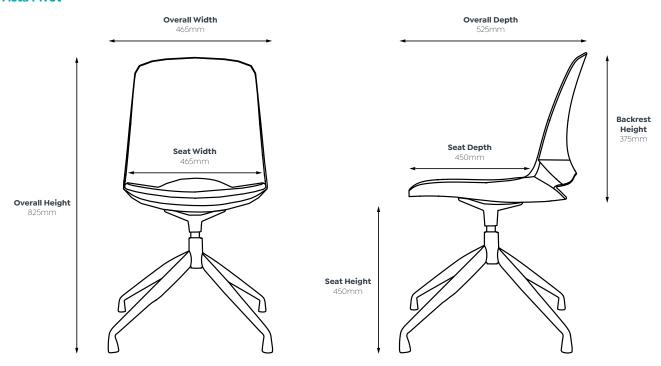
^{*} AFRDI on Glide only.

Dimension **Specifications**

Vista Glide

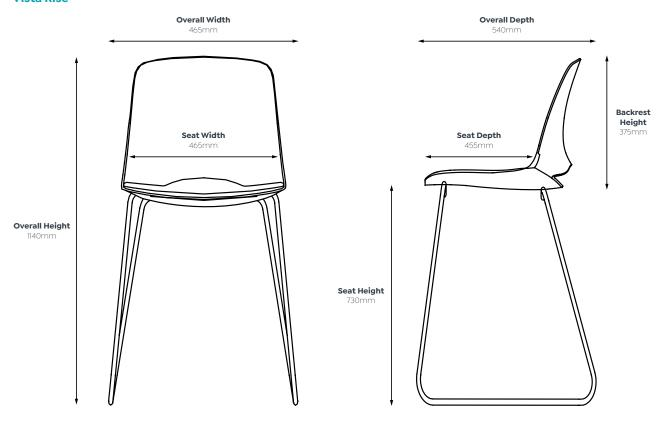


Vista Pivot

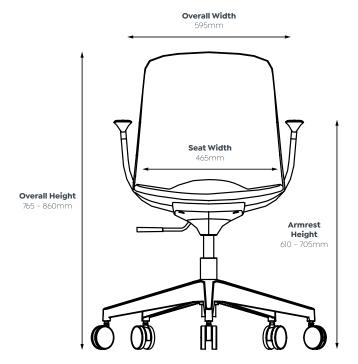


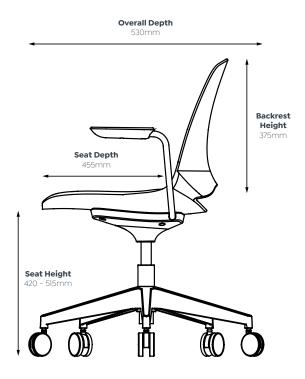
Dimension Specifications

Vista Rise



Vista Swivel





Cheat Sheet Quick Guide

Standard Features

Single moulded polypropylene shell is comfortable, robust, easy to clean and is available in a multiple choice of colours

Fast assembly time

Available as shell only (Rise and Glide), with seat pad (all models) or fully upholstered (all models)

Frame constructed from rigid, steel that is very durable, light and easy to carry

140kg weight rating

10 year warranty

The Vista range is perfect to use throughout the office from meeting and visitor rooms to breakout or conference and training areas

Vista Swivel models have 60mm heavy-duty swivel castors for greater mobility around the office

Vista Glide model comes standard with chair feet that double as intergrated connectors

Vista Glide models can also be stacked up to 15 high, or 10 high on a trolley for easier management in mass seating environments



Shell Colour Options

Glide / Rise / Swivel



Black



Sky



Moss



Rust



White





Pivot







Upholstered Colour Options

Glide / Rise / Swivel / Pivot











Charcoal Silver Kellygreen Rust

Niagara





OLG
How can we be of help?

info@olgoffice.com

02 8188 2732

myolg.online olgoffice.com